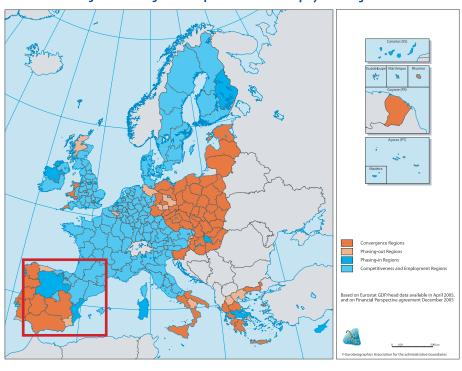




# inforegio factsheet | October 2006

# Cohesion Policy 2007-2013 • Spain





The current programming period will come to an end in December 2006. The Commission, the Member States and the regions are preparing for the new programmes for 2007-2013. The renewed cohesion policy and its instruments constitute about one third of the EU budget. Priority is given to less developed Member States and regions. The new policy will aim to promote growth-enhancing conditions for the Union's economy and will focus on three new future objectives: convergence, competitiveness and cooperation.

		Convergence		Regional Competitiveness and Employment		European Territorial Cooperation	Total
	Cohesion Fund	Convergence	Statistical phasing-out	Phasing-in	Competitiveness		
Overall financial allocation EU 27	69.578	199.322	13.955	11.409	43.556	8.723	347.410
Indicative financial allocation for Spain	3.543	21.054	1.583	4.955	3.522	559	35.217

Million EUR, current prices. (These figures differ from those on page 2, which are at 2004 prices, for the purpose of comparison). Due to rounding, figures may not add-up to the total shown.

#### **ELIGIBLE REGIONS**

Convergence Objective: Andalucía, Castilla-La Mancha, Extremadura, Galicia.

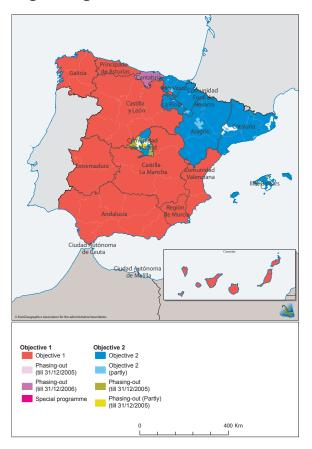
Statistical phasing-out: Ciudad Autónoma de Ceuta, Ciudad Autónoma de Melilla, Principado de Asturias, Región de Murcia.

**Phasing-in:** Canarias, Castilla y León, Comunidad Valenciana.

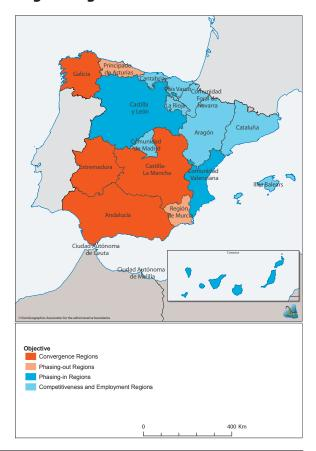
Competitiveness and Employment Objective: all the other regions.

Between 2007 and 2013, in Spain, a population of **15,52 million** (37% of the total population) will live in "Convergence" regions (including 2,45 million or 5,8% in "statistical phasing-out" areas). Between 2000 and 2006, **24,17 million** (57,5%) lived in regions supported under "Objective 1".

### Eligible regions 2000-2006



#### Eligible regions 2007-2013



Allocations 2 Million EUR, 2		Allocations 2007-2013 <sup>1</sup> Million EUR, 2004 prices		
Cohesion Fund	12.357	Cohesion Fund	3.242	
Objective 1	34.796	Convergence	18.680	
•		Statistical Phasing-out	1.431	
Phasing-out	325	Phasing-in	4.483	
Objective 2	2.926	Regional Competitiveness		
Objective 3	2.363	and Employment	3.125	
Community Initiatives	1.904	European Territorial		
,		Cooperation	496	
Total	54.671	Total	31.457	

- (1) Comparisons need to be made with great caution given the change in regional eligibility, and the number and nature of the objectives in the two programming periods.
  - -The 2000-2006 amounts have been corrected to match the 2004 prices (as in the case of the financial perspectives 2007-2013).
  - Figures are net of allocations for the rural development and fisheries instruments in both periods.



# **European Commission**Directorate Congrel for Do

Directorate-General for Regional Policy